
### Sixth Grade Science Lab Safety Rules

The scientific laboratory is a place of adventure and discovery. Some of the most important events in scientific history have happened in labs. One of the first things any scientist learns is that working in the lab can be an exciting experience. However, the lab can also be quite dangerous if proper safety rules are not followed at all times.



### DRESS CODE


- Tie back long hair when working with chemicals or heat.
- Remove dangling
- · Push up loose sleeves.



#### LAB BEHAVIOR

 Listen to your teacher's instructions.


• Follow the directions EXACTLY as they are written.






# LAB BEHAVIOR CONTINUED

- Do not speak loudly or engage in horse-play in the lab.
- · Only do what you are asked to do.
- · STAY AT YOUR ASSIGNED SEAT.




### SAFETY DURING THE LAB

- Do not look directly over a heated container.
- · Report ALL accidents to me immediately.
- Wear lab aprons and goggles when instructed.




# SAFETY DURING THE LAB CONT.

- · Never smell fumes directly.
- Never eat or drink anything in the lab area.
- Tell the teacher if glassware is chipped or broken.




### CLEAN-UP PROCEDURES

- Wash out all glassware if instructed.
- Throw all trash in the trashcan....not in the sinks.
- · Straighten up all equipment.



#### Lab Grades

- For each safety violation, you will be deducted points from your lab grade that day.
- · For severe or repeated violations, you will receive a ZERO and will be removed from the lab.



#### THE LAB AREA IS NOT PLAYTIME!

IT IS WORK TIME. YOU WOULDN'T SEE SCIENTISTS PLAYING AROUND IN THE LAB AND NEITHER WILL YOU!

